

Belle II status and potential


Peter Križan

University of Ljubljana and J. Stefan Institute



University of Ljubljana







Contents

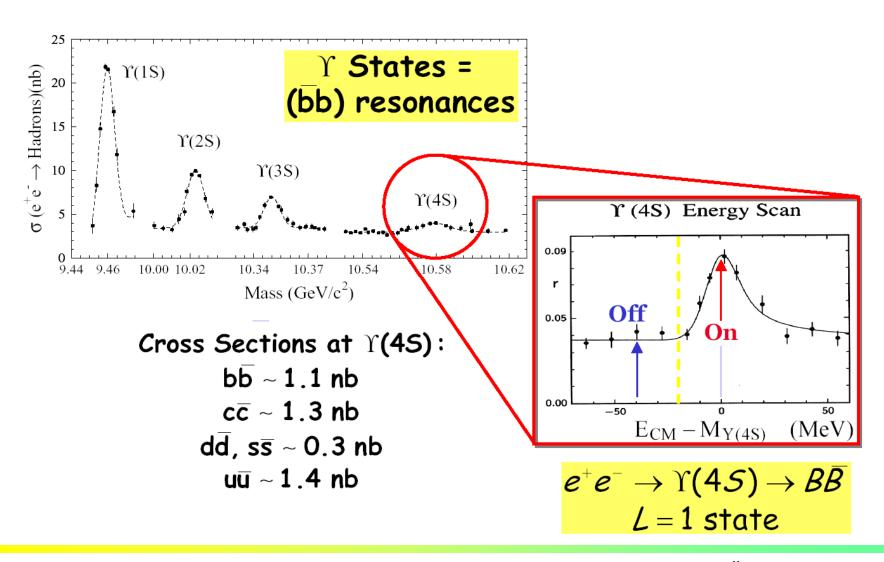


- Introduction
- •SuperKEKB and Belle II: status and outlook
- Belle II physics

More on Belle II physics prospects: three talks this afternoon

- •Prospects for semileptonic B decays Guglielmo De Nardo
- •Prospects for CP violation in inclusive and exclusive B decays Olga Grzymkowska
- •Search for BSM with radiative B decays in Belle II Sviatoslav Bilokin

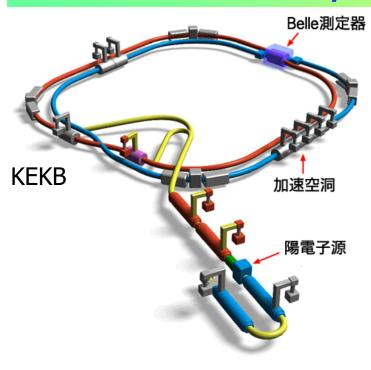
B meson production at Y(4S)

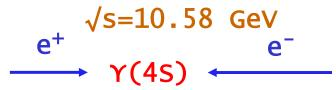


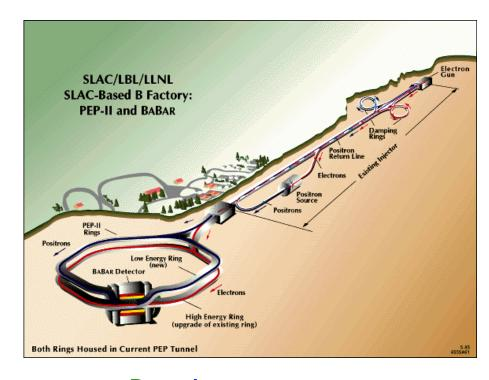


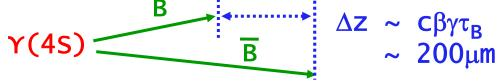
Flavour physics at the luminosity frontier with asymmetric B factories







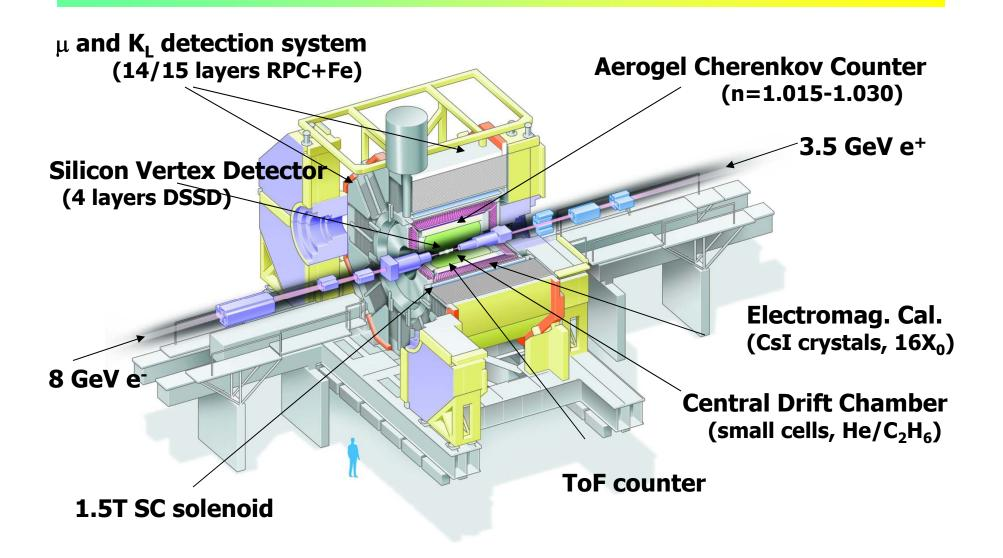




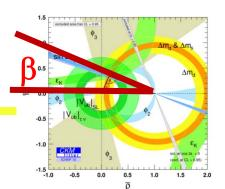
BaBar
$$p(e^{-})=9$$
 GeV $p(e^{+})=3.1$ GeV $\beta\gamma=0.56$ Belle $p(e^{-})=8$ GeV $p(e^{+})=3.5$ GeV $\beta\gamma=0.42$

To a large degree shaped flavour physics in the previous decade

Belle spectrometer at KEK-B

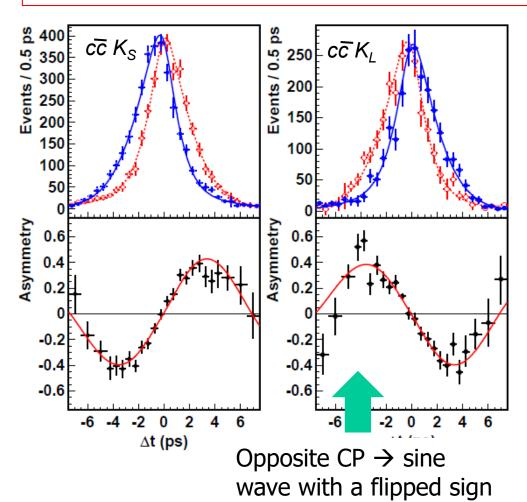


CP violation in the B meson system: measurement of the CKM phase



 ϕ_1 from CP violation measurements in $B^0 \to J/\psi K^0$

$$a_{f_{CP}} = -\operatorname{Im}(\lambda_{f_{CP}})\sin(\Delta mt) = \sin 2\phi_1 \sin(\Delta mt)$$



$\sin 2\phi_1 (= \sin 2\beta)$

Belle: $0.668 \pm 0.023 \pm 0.012$ BaBar: $0.687 \pm 0.028 \pm 0.012$

Belle, PRL 108, 171802 (2012)


BaBar, PRD 79, 072009 (2009)

with a single experiment precision of ~4%!

$$\phi_1 = \beta = (21.4 \pm 0.8)^0$$

CP violation in the B system

B factories: CP violation in the B system: from the discovery (2001) to a precision measurement (2011) → remarkable agreement with the Kobayashi-Maskawa prediction!



What next?

Next generation: Super B factories → Looking for NP

→ Need much more data (almost two orders!)

However: a hard competition from LHCb and BESIII

Still, an e⁺e⁻ machine running at (or near) Y(4s) will have considerable advantages in several classes of measurements, and will be complementary in many more

- → Physics at Super B Factory, arXiv:1002.5012 (Belle II)
- → SuperB Progress Reports: Physics, arXiv:1008.1541 (SuperB)
- → Physics at B Factories, Eur. Phys. J. C74 (2014) 3026
- → Belle II Theory Interface Platform (B2TiP), to be published in PTEP New!

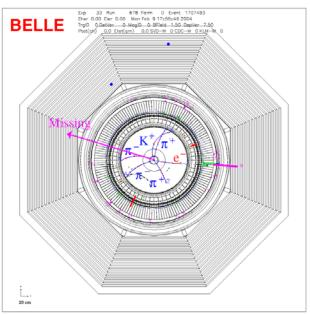
Advantages of B factories in the LHC era

$$B^+
ightarrow D^0 \pi^+ \ (
ightarrow K \pi^- \pi^+ \pi^-) \ B^-
ightarrow au (
ightarrow e
u ar{
u})
u$$

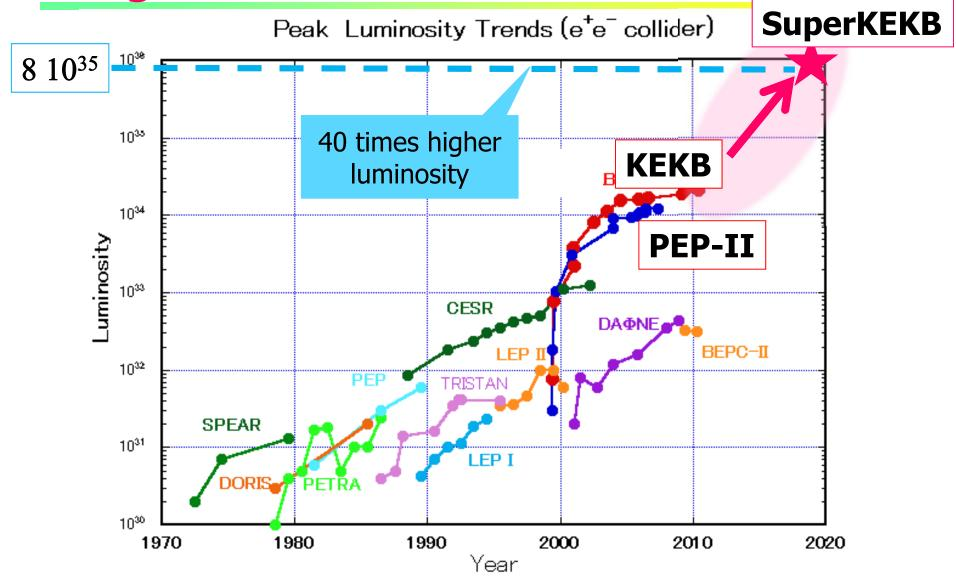
Unique capabilities of B factories:

- → Exactly two B mesons produced (at Y(4S))
- → High flavour tagging efficiency
- \rightarrow Detection of gammas, π^0 s, K_1 s
- → Very clean detector environment (can observe decays with several neutrinos in the final state!)

However, need a two-orders-of-magnitude larger data sample!

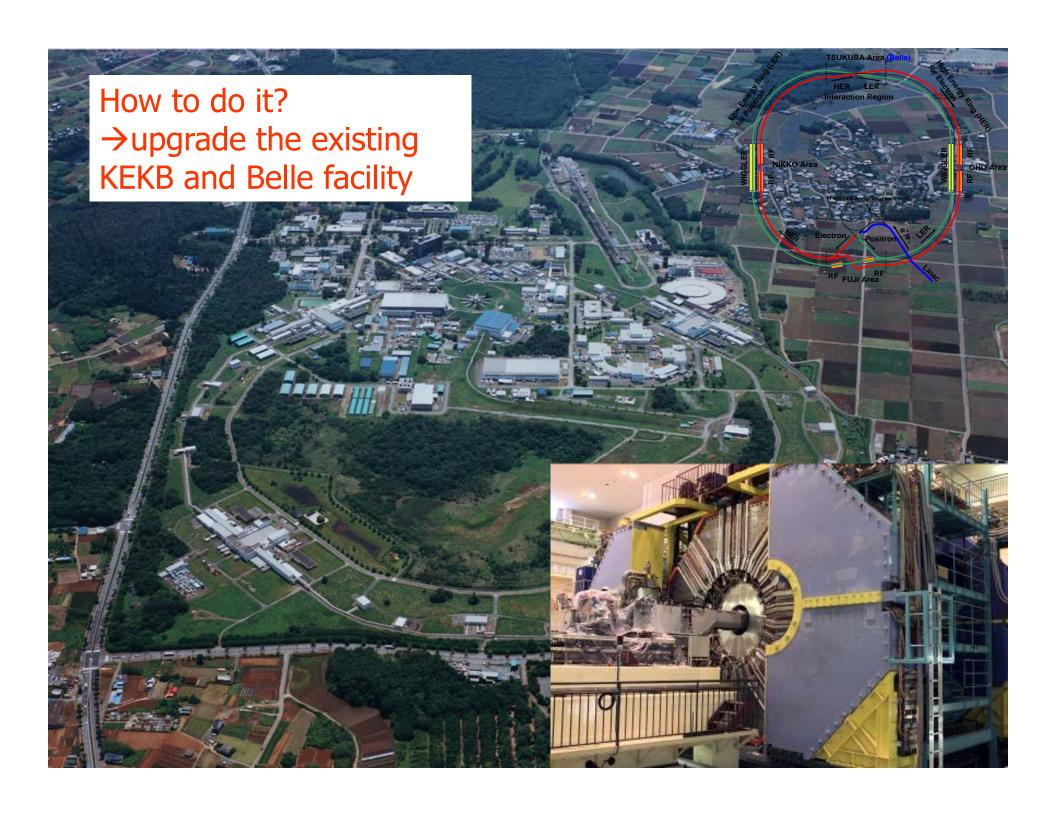


Need O(100x) more data → Next generation B-factories



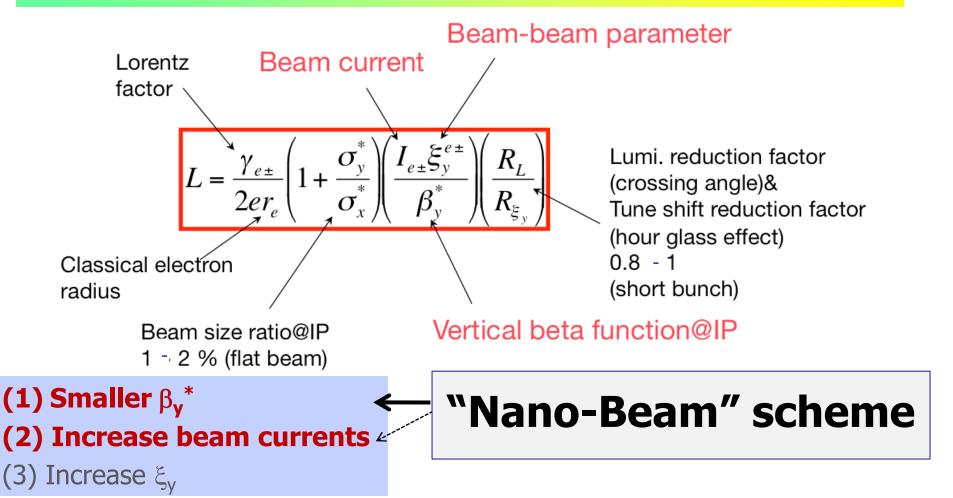
N.B. KEKB peak L: $2.11\ 10^{34}\ cm^{-2}\ s^{-1}$, LHC peak L: $2.06\ 10^{34}\ cm^{-2}\ s^{-1}$

Peter Križan, Ljubljana



How to increase the luminosity?





Collision with very small spot-size beams


Invented by Pantaleo Raimondi for SuperB

How big is a nano-beam?



How to go from an excellent accelerator with world record performance – KEKB – to a 40x times better, more intense facility?

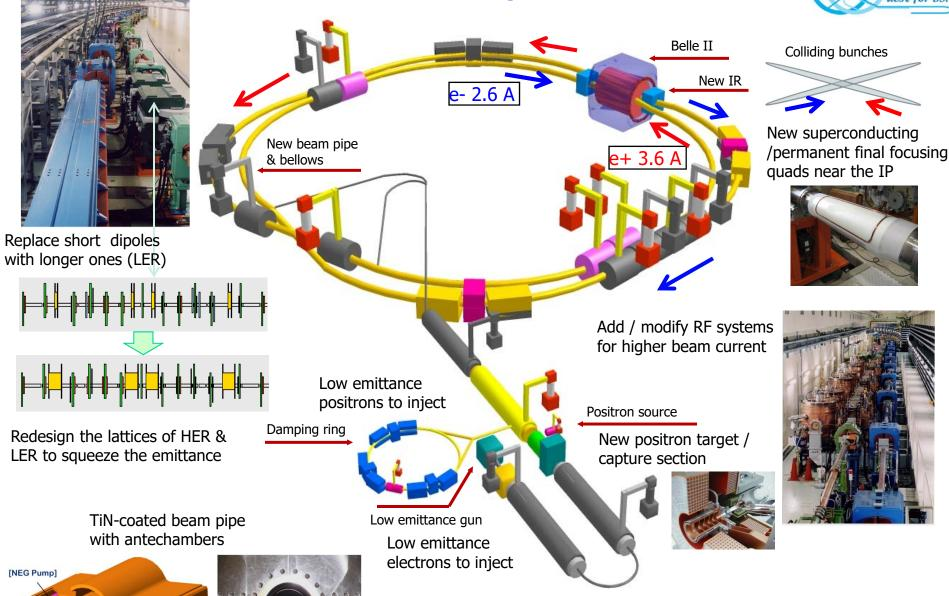
In KEKB, colliding electron and positron beams were already much thinner than a human hair...



... For a 40x increase in intensity you have to make the beam as thin as a few x100 atomic layers!

KEKB → SuperKEKB

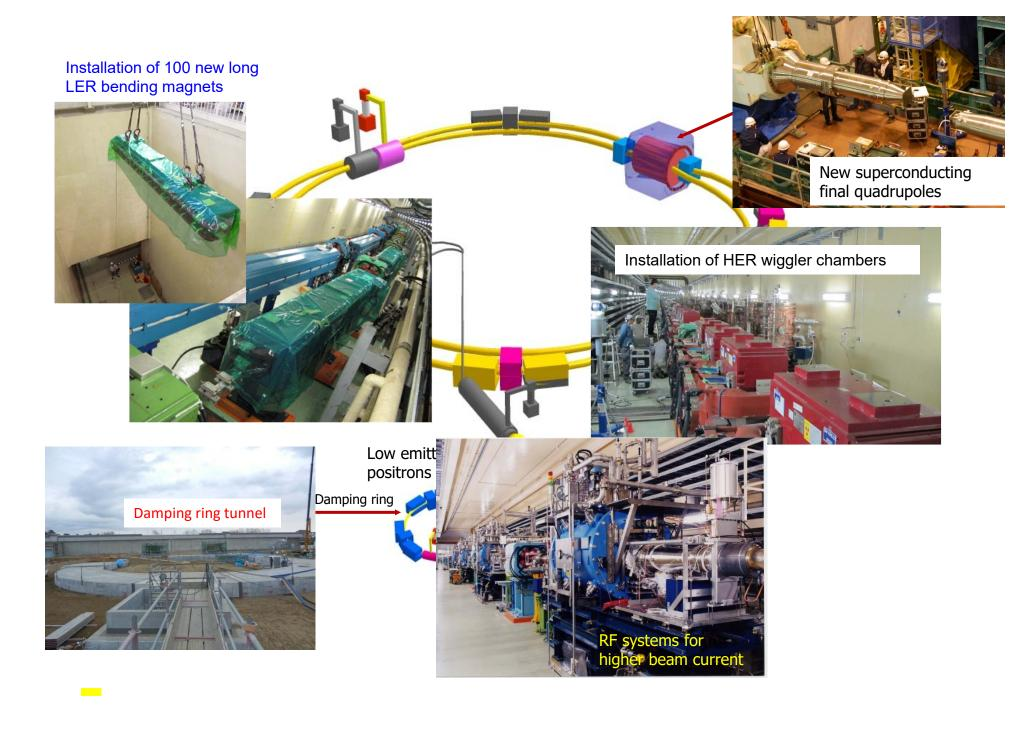




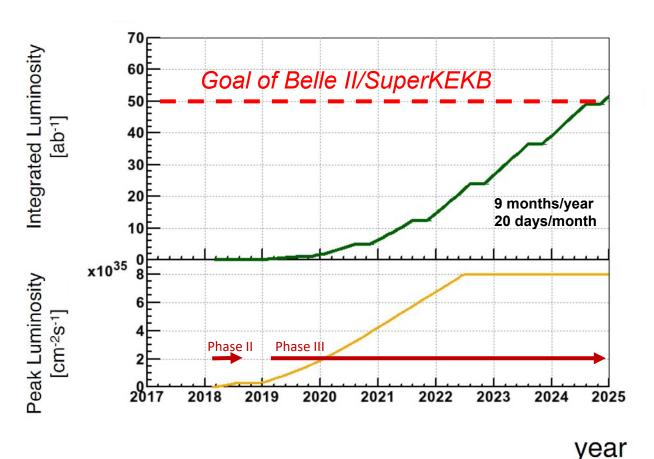
[SR Channel]

[Beam Channel]

To get x40 higher luminosity



SuperKEKB phases and luminosity projection



Phase I (2016)

- NO final focus; NO damping ring
- Circulated both beams but no collisions;
- Tune accelerator optics, etc.;
 vacuum scrubbing
- Beam Background studies with dedicated BEAST II/1 detector

Phase II (2018)

- First collisions
- Beam Commissioning
- Background measurements with BEAST II/2
- Physics run with Belle II without Vertex Detector

Phase III (2019→)

Physics run



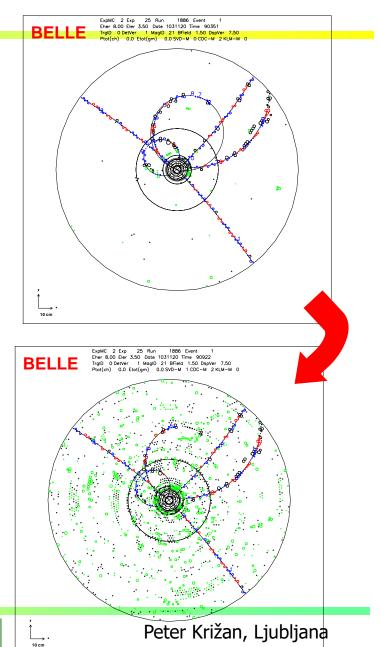
Requirements for the Belle II detector

Critical issues at L= 8 x 10³⁵/cm²/sec

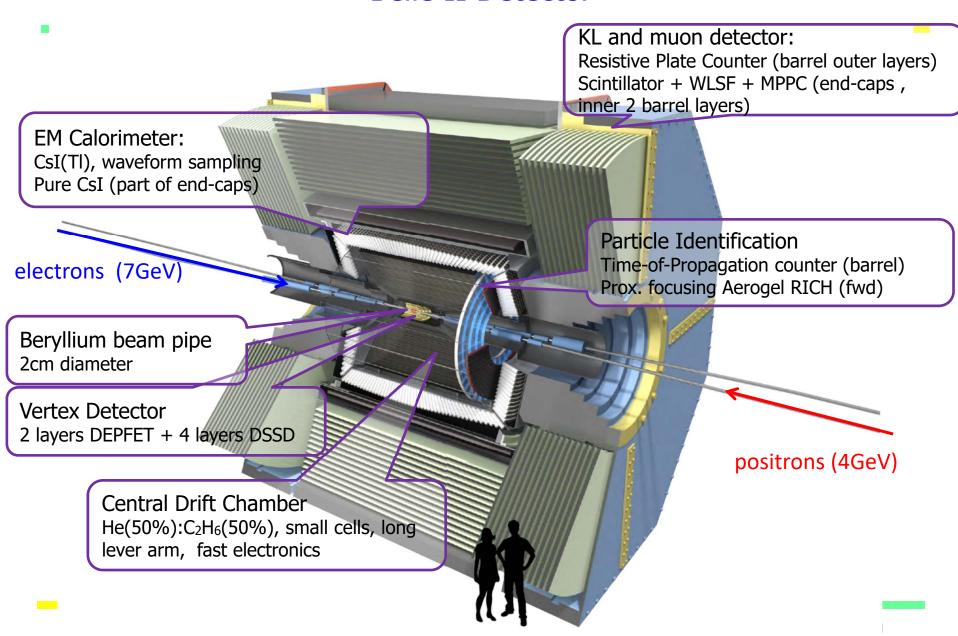
- ► Higher background (×10-20)
 - radiation damage and occupancy
 - fake hits and pile-up noise in the EM
- ▶ Higher event rate (×10)
 - higher rate trigger, DAQ and computing
- Require special features
 - low p μ identification ← sμμ recon. eff.
 - hermeticity ← v "reconstruction"

Solutions:

- ▶ Replace inner layers of the vertex detector with a pixel detector.
- ▶ Replace inner part of the central tracker with a silicon strip detector.
- ▶ Better particle identification device
- ▶ Replace part of endcap calorimeter crystals
- ▶ Faster readout electronics and computing system.

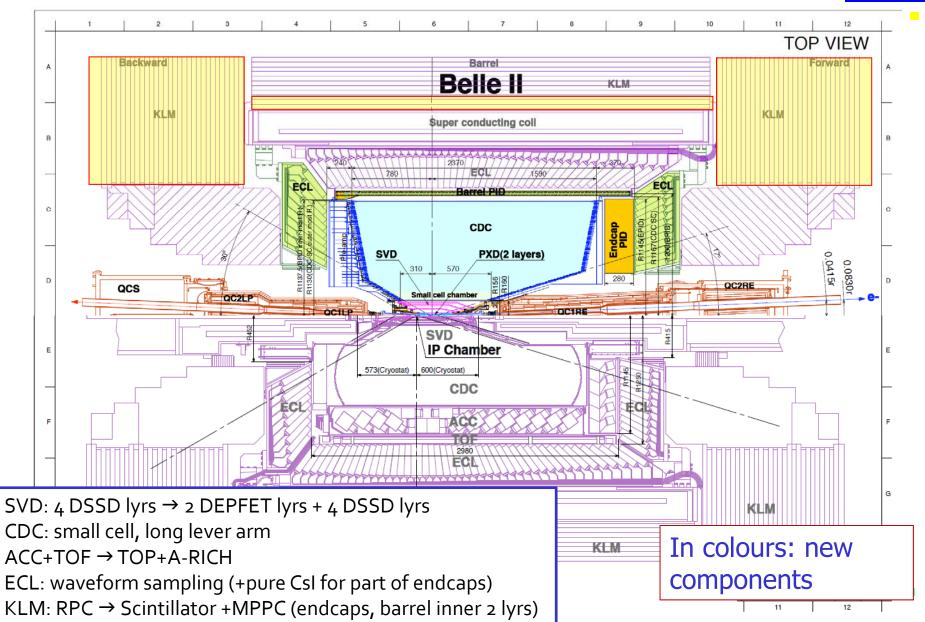


Belle II Detector

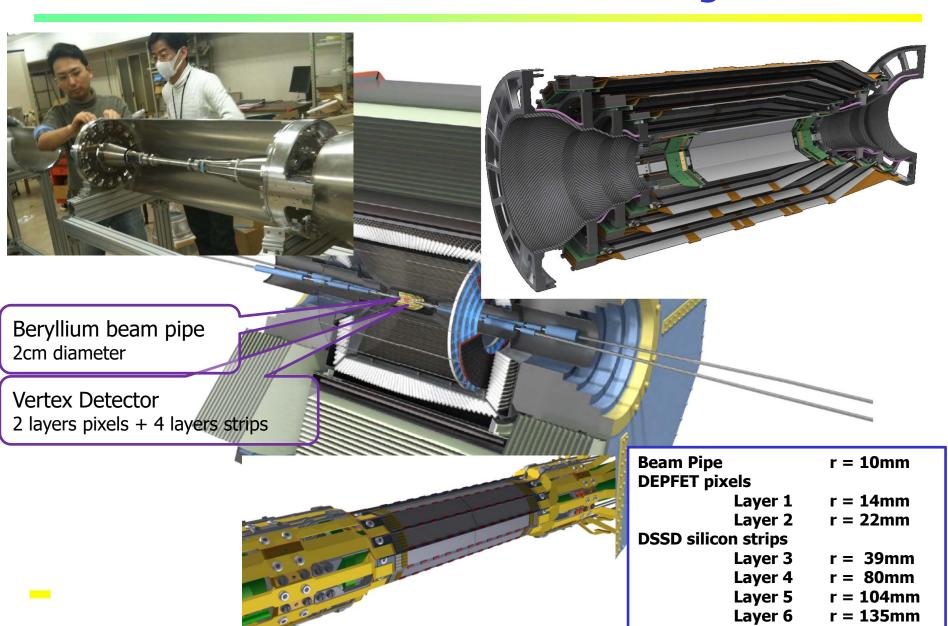


Belle II Detector (in comparison with Belle)





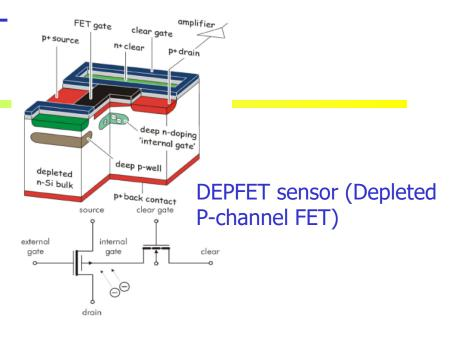
Belle II Detector – vertex region



Pixel detector: 2 layers of DEPFET sensors

Mechanical mockup of the pixel detector







First laser light observed with the full size sensor

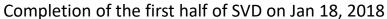
Completion of the Layer1 ladders for PXD



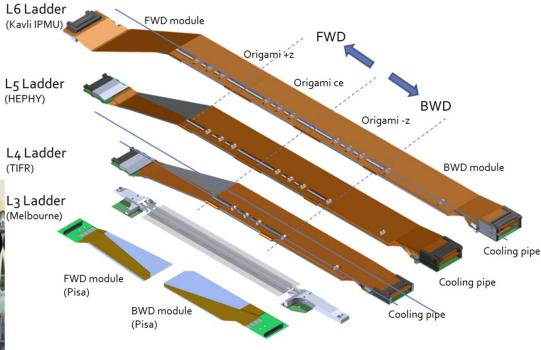
SVD (Silicon Vertex Detector): four layers of double-sided silicon microstrip detectors.









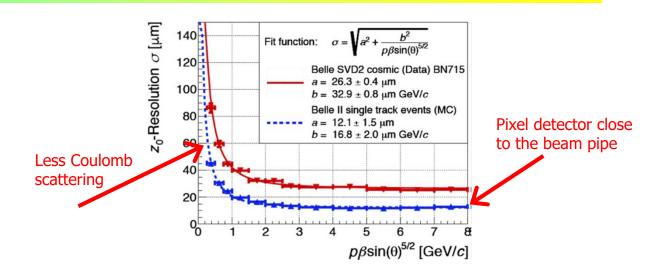


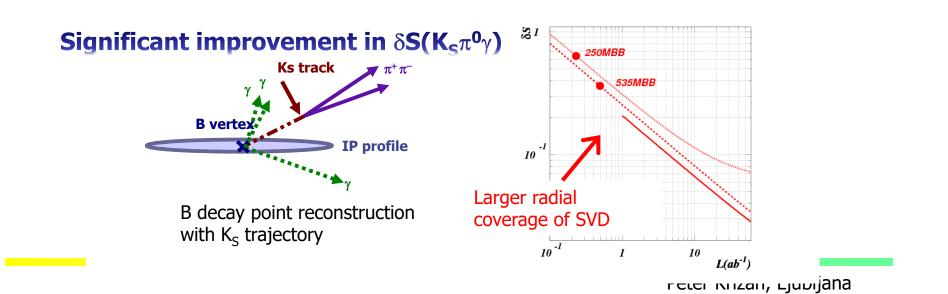
Preparation well under way!

Peter Križan, Ljubljana

Expected performance

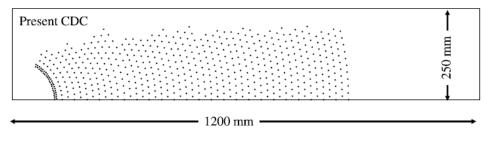
Significant improvement in vertex resolution vs Belle!




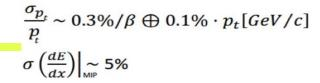



Belle II CDC

Wire Configuration









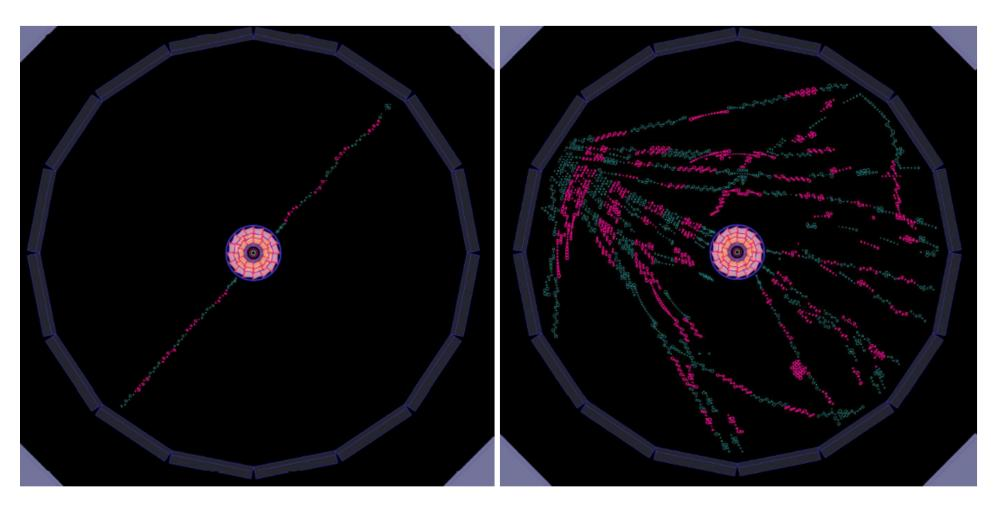


Wire stringing in a clean room

- thousands of wires,
- 1 year of work...



CDC event displays



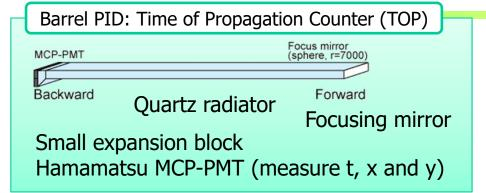
Single cosmic ray track

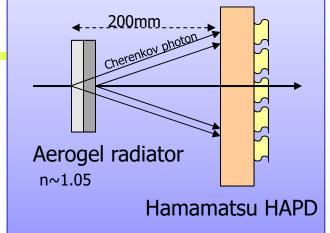
Multiple tracks (showering cosmic ray event)

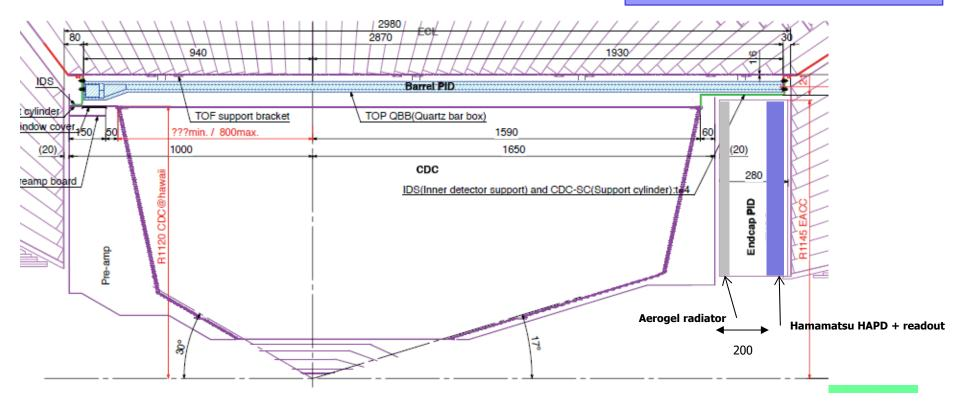


Particle Identification Devices

Endcap PID: Aerogel RICH (ARICH)










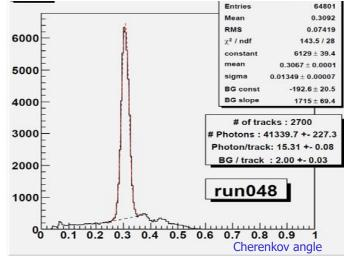
Aerogel RICH (endcap PID)



Clear Cherenkov image observed



Cherenkov angle distribution



RICH with a novel "focusing" radiator – a two layer radiator

Employ multiple layers with different refractive indices -> Cherenkov images from individual layers overlap on the photon detector.



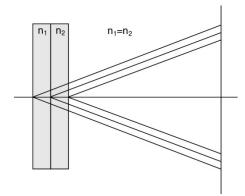
Peter Križan, Ljubljana

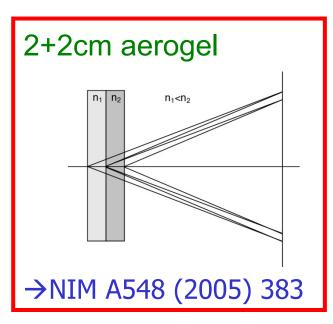


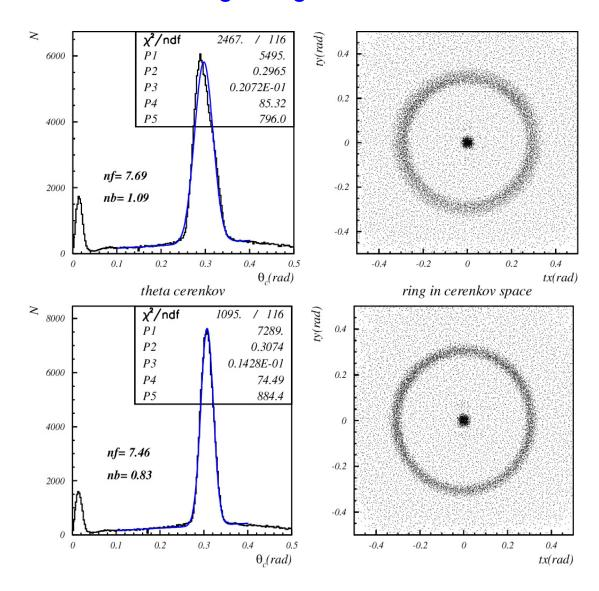
Focusing configuration – data

Increases the number of photons without degrading the resolution


4cm aerogel single index









The big eye of ARICH











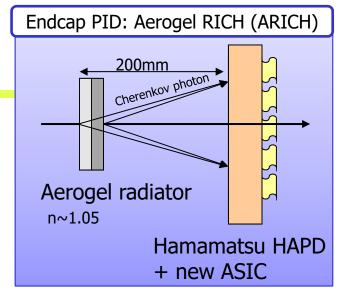
Cherenkov detectors

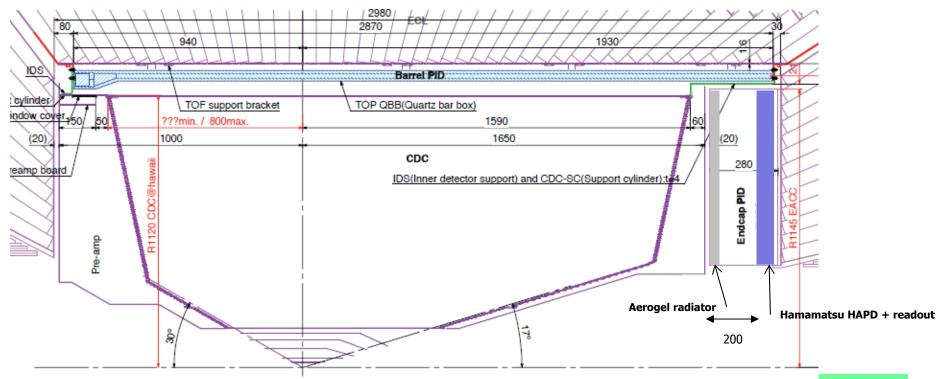
Barrel PID: Time of Propagation Counter (TOP)

MCP-PMT

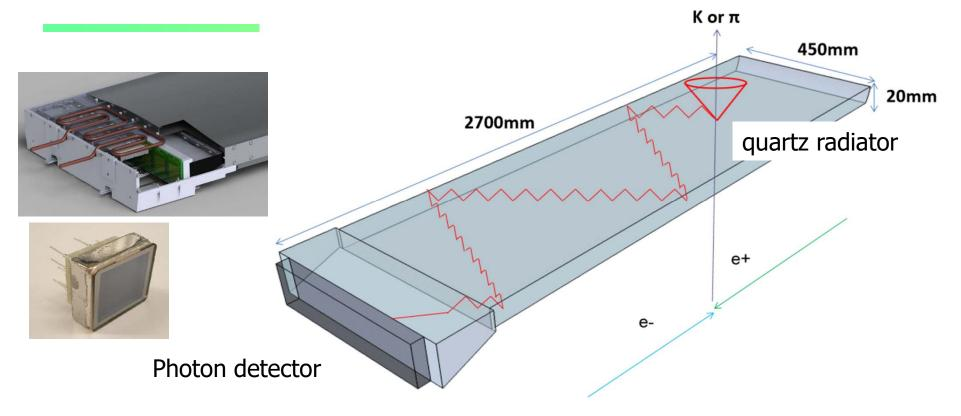
Focus mirror (sphere, r=7000)

Gammar Power Po



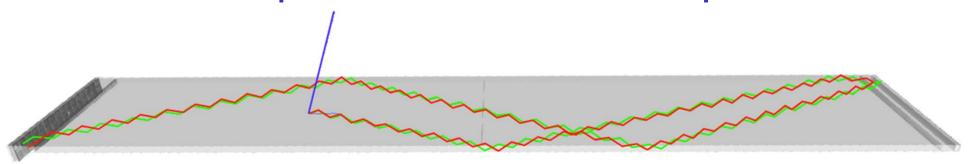


Barrel PID: Time of propagation (TOP) counter

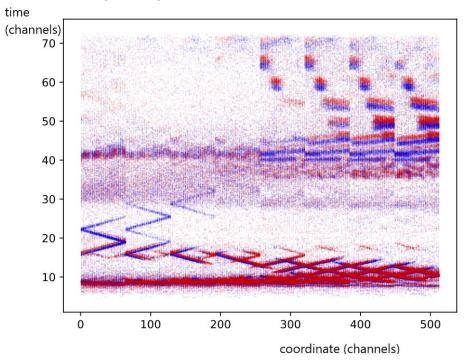


- Cherenkov ring imaging with precise time measurement.
- Reconstruct Cherenkov angle from two hit coordinates and the time of propagation of the photon
 - Quartz radiator (2cm thick)
 - Photon detector (MCP-PMT)
 - Excellent time resolution ~ 40 ps
 - Single photon sensitivity in 1.5 T

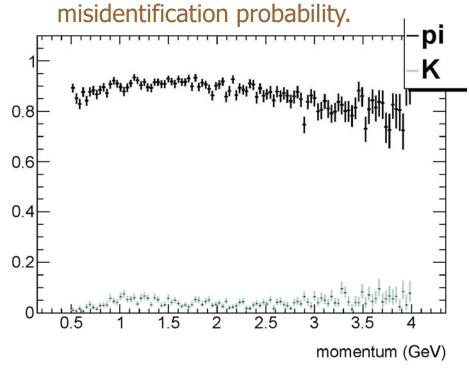
Separation of kaons and pions



Pions vs kaons in TOP: different patterns in the time vs PMT impact point coordinate

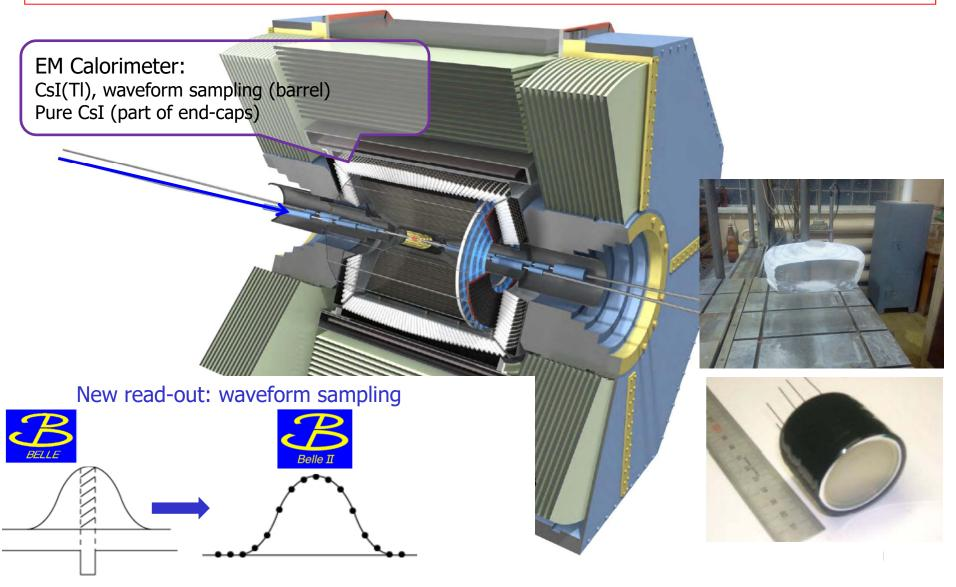


Pions vs kaons: Expected PID efficiency and

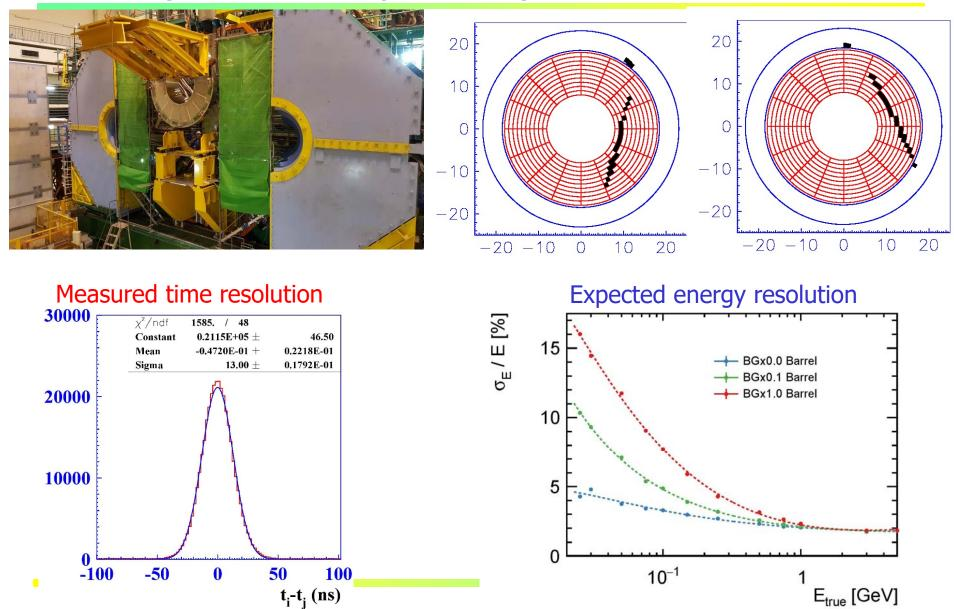


Peter Križan, Ljubljana

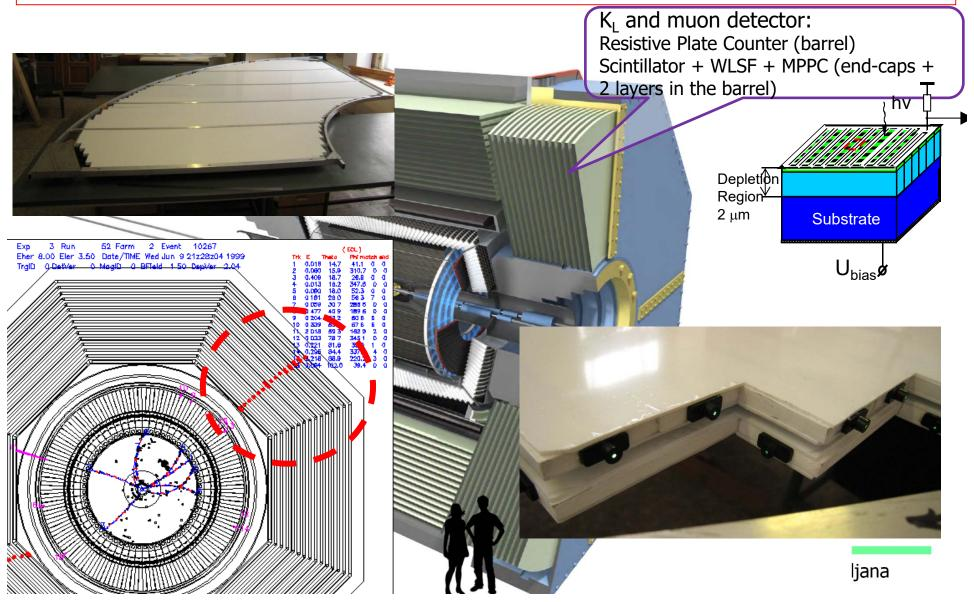
EM calorimeter: upgrade needed because of higher rates (electronics → waveform sampling) and radiation load (endcap, replace some fraction of crystals, CsI(Tl) → pure CsI)



ECL: endcap installation, testing with cosmic ray tracks, expected performance



Detection of muons and K_L s: mainly RPCs; parts of the original RPC system had to be replaced because they could not handle the high background rates (mainly neutrons)

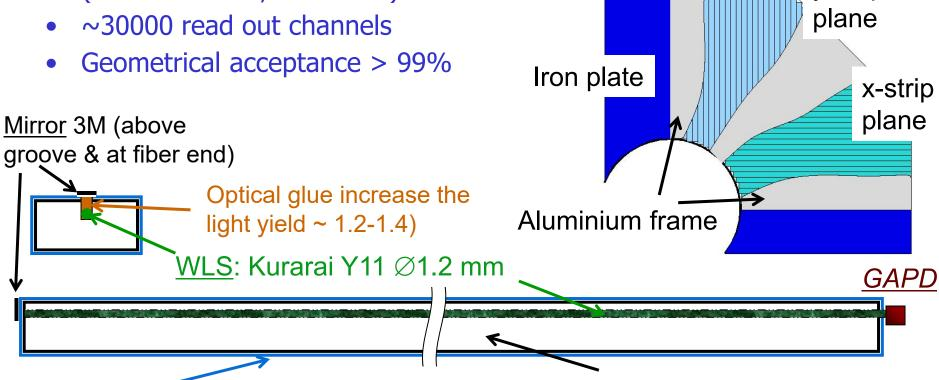


Muon detection system upgrade

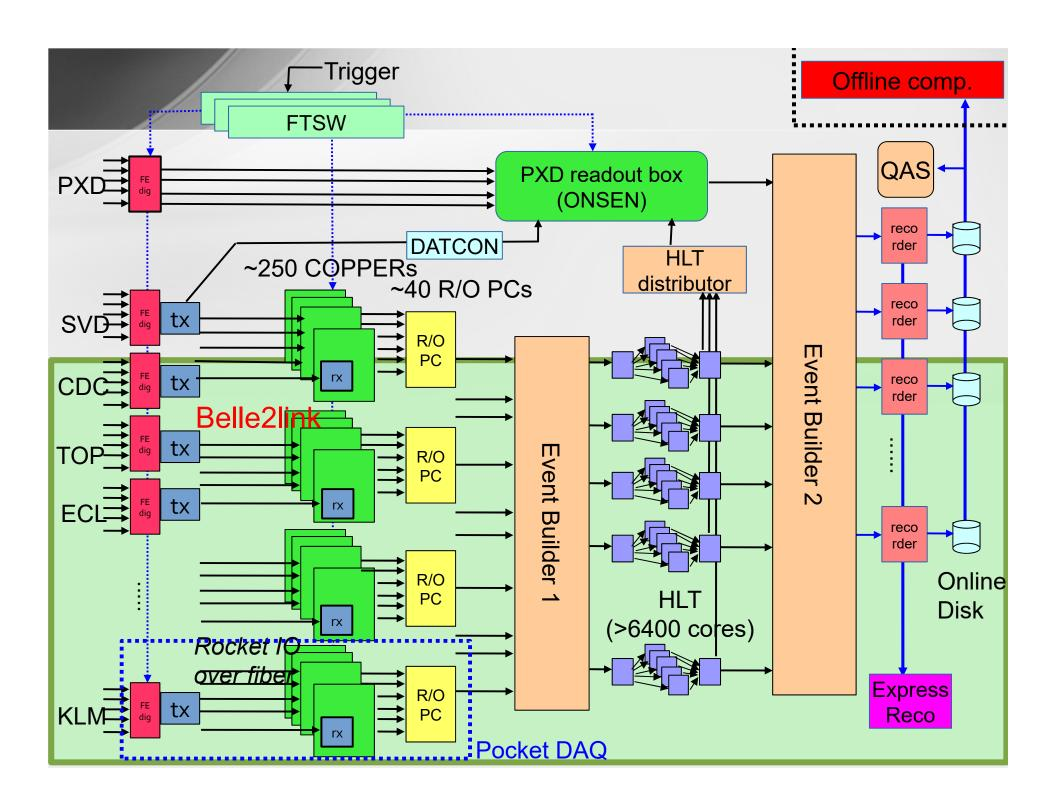
Scintillator-based KLM (endcap in inner layers of the barrell part)

y-strip

- Two independent (x and y) layers in one superlayer made of orthogonal strips with WLS read out
- Photo-detector = avalanche photodiode in Geiger mode (SiPM)
- ~120 strips in one 90° sector (max L=280cm, w=25mm)



Diffusion reflector (TiO₂) Strips: polystyrene with 1.5% PTP & 0.01% POPOP



Getting ready...

SuperKEKB commissioning phase 1: BEAST II commissioning detector

Commisioning (Phase 1) of the main ring (without final quads) successfully carried out from Feb 1, 2016 – end of June 2016!

Interaction point detector: instead of Belle II, a commissioning detector – BEAST II.

→a 100 page report to be published in NIMA




Belle II Roll-in



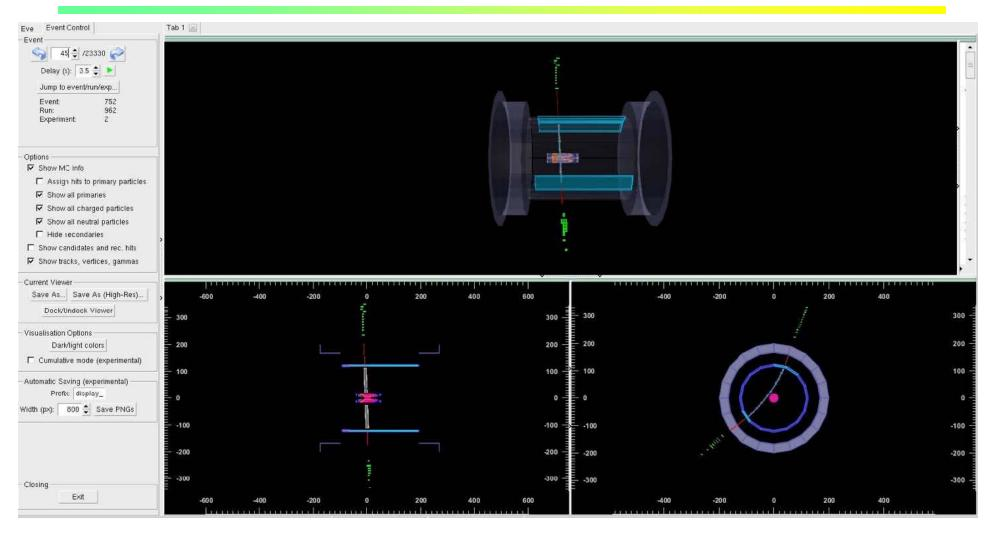




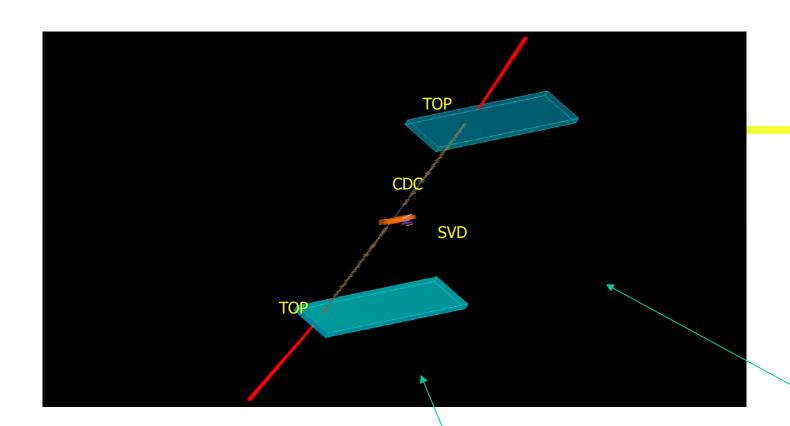




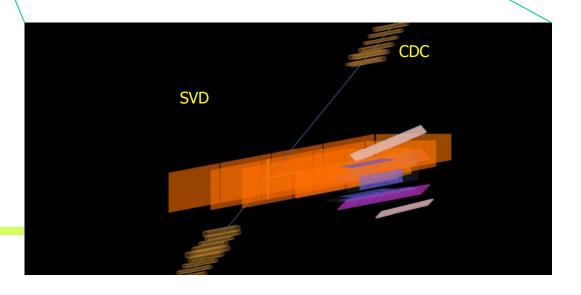
Peter Križan, Ljubljana




Four outer detector subsystems CDC, TOP, ECL, BKLM read out simultaneously



+ vertex detector hits!



ARICH: Rings from cosmic ray muons





First events recorded in the fully instrumented ARICH.

Phase 2 vertex detector (BEAST II): installed in Belle II









Belle II Status Summary

The Belle II detector is on the beam line and taking cosmics

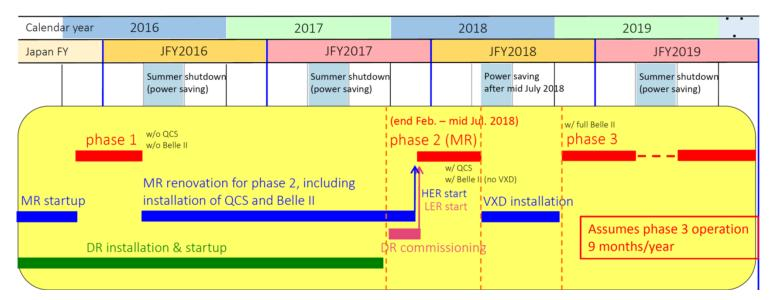
- Beast II installed in the VXD volume to monitor backgrounds
- All systems are working, some checkout, debugging and optimization is still ongoing.

First beam injection on March 21 (e⁻), March 31 (e⁺), collisions expected end of April.

Phase 2 running will continue until July 17.

VXD installation: second half of 2018, physics running expected starting in Feb 2019.

The baseline plan: run for 9 months/year, with a target integrated luminosity of 50/ab.

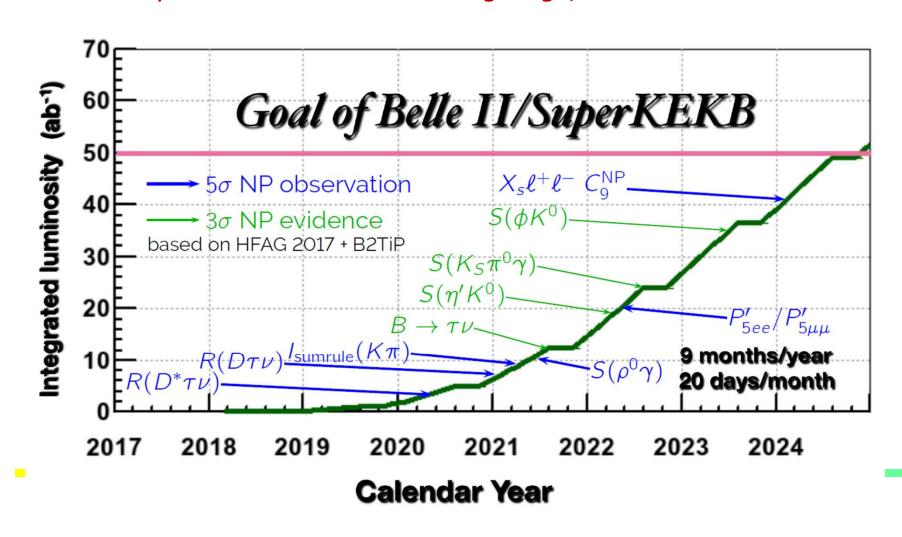




Physics prospects @ Belle II

B2TIP: Belle2 Theory Interface Platform

- A series of joint workshops with theorists
- Belle II Physics book in the final editing stage, to be submitted to PTEP



Physics prospects

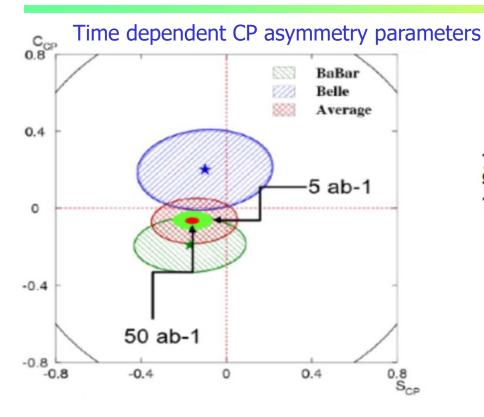
Belle II strategy for New Physics searches:

- Statistics 1 ab^{-1} (Belle) \rightarrow 50 ab^{-1} (Belle II)
- Predictions of SM with small theoretical uncertainties
- Precise measurements with small systematic errors

Belle II reach - a few examples

- lepton flavor universality checks
- $B \rightarrow Kvv$
- CPV in B \rightarrow K_S $\pi^0 \gamma$
- CPV in B \rightarrow K π
- Dark sector studies in Phase 2

Measure TDCP asymmetry in $K_S \pi^0 \gamma$

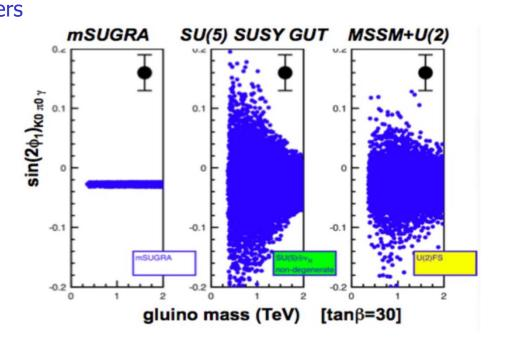


$$S = -0.16 + -0.22$$
, $C = -0.04 + -0.14$

Mostly statistic limited, expected uncertainties

$$\sigma(S) \sim 0.09 \text{ at } 5 \text{ ab}^{-1}$$

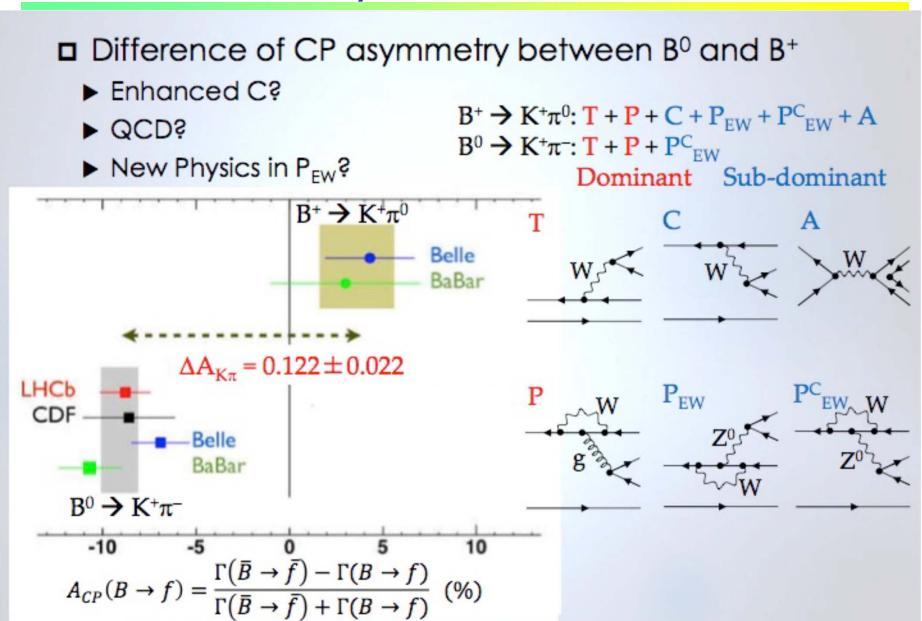
 $\sim 0.03 \text{ at } 50 \text{ ab}^{-1}$



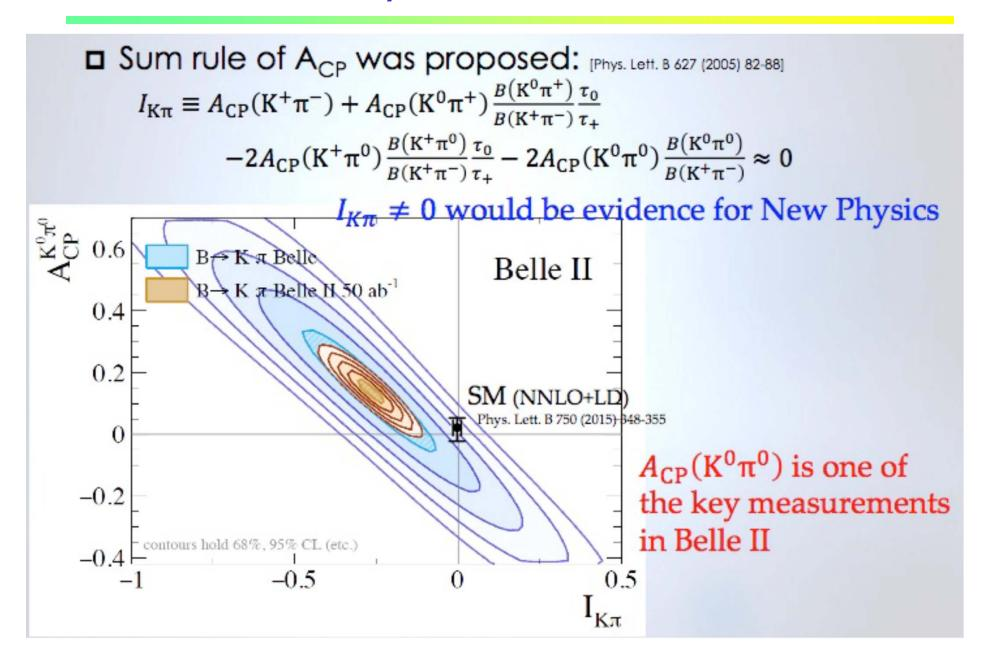
The value of S can discriminate among SUSY-breaking mechanisms

G. Buchalla et al., EPJC 57 (2008) 309

$K\pi$ puzzle: Need to measure all the asymmetries



Direct CP asymmetries in neutral states



Lepton universality in $B \rightarrow D^{(*)} \tau \nu$

$$R(D^{(*)}) = \frac{\Gamma(B \to D^{(*)}\tau\nu)}{\Gamma(B \to D^{(*)}\ell\nu)} \quad (\ell = e \text{ or } \mu)$$

 Partial cancellation of theoretical uncertainties related to hadronic effects and measurement systematics.

$$P_{\tau}(D^*) = \frac{\Gamma^+ - \Gamma^-}{\Gamma^+ + \Gamma^-} \quad (\Gamma^{\pm}: \text{ decay rate of } \pm \tau\text{-helicity})$$

BaBar

Combination

prediction

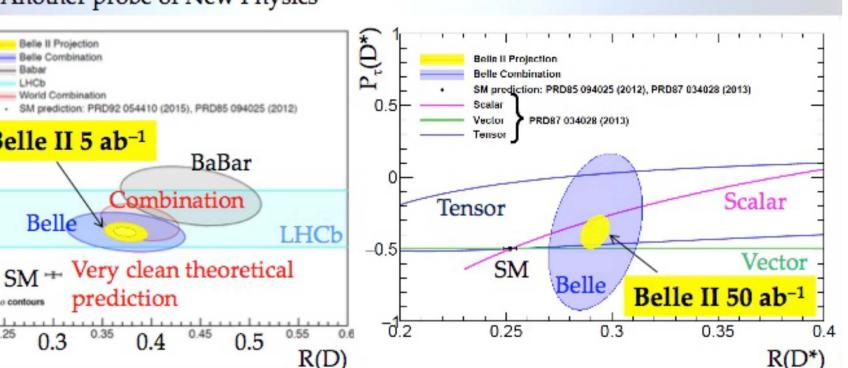
Another probe of New Physics

Belle II 5 ab-1

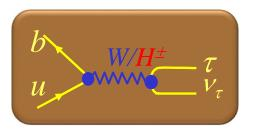
Belle

0.35

0.3

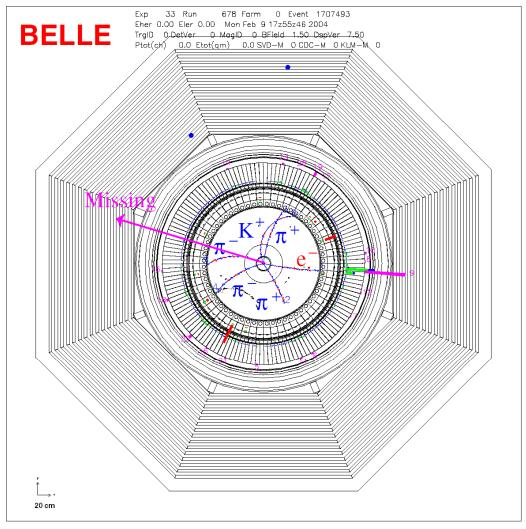


$B^- ightarrow au^- u_{ au}$



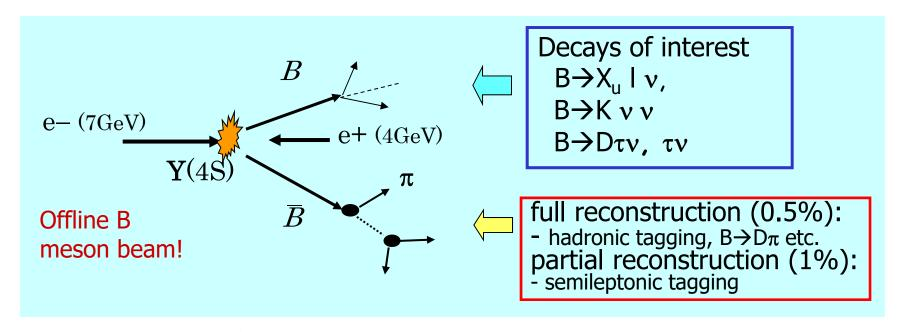
$$egin{aligned} B^+ &
ightarrow D^0 \pi^+ \ &(
ightarrow K \pi^- \pi^+ \pi^-) \ B^- &
ightarrow au(
ightarrow e
u ar{
u})
u \end{aligned}$$

Example of a challenging rare decay



Full reconstruction tagging

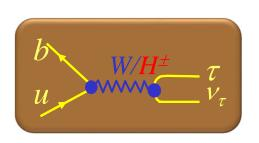
Idea: fully (or partially) reconstruct one of the B's to tag B flavor/charge, determine its momentum, and exclude decay products of this B from further analysis (exactly two B's produced in Y(4S) decays)



Powerful tool for B decays with neutrinos

→unique feature at B factories

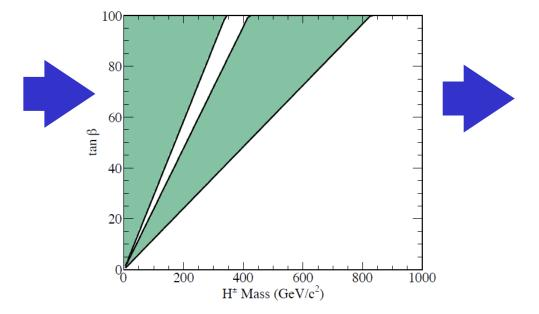
Example for the impact of B $\to \tau^- \nu_\tau$: charged Higgs limits



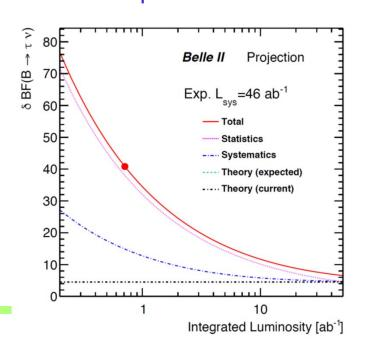
Measured value
$$r_{H} = \frac{BF(B \to \tau \nu)}{BF(B \to \tau \nu)_{SM}} = \left(1 - \frac{m_{B}^{2}}{m_{H}^{2}} \tan^{2} \beta\right)^{2}$$

can be – for example - turned into a limit on charged Higgs parameters (in case of the type II 2HDM)

B factories: Exclusion plot

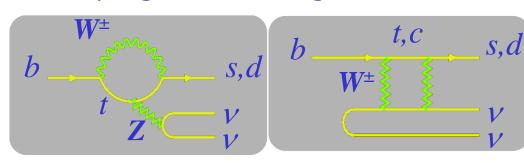


Belle II: in excellent competition with LHC!



$\mathsf{B} \to \mathsf{K}^{(*)} \mathsf{V} \bar{\mathsf{V}}$

SM: penguin + box diagrams

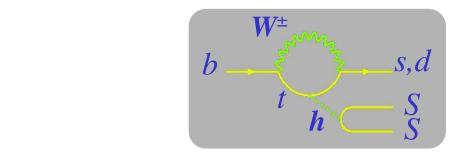


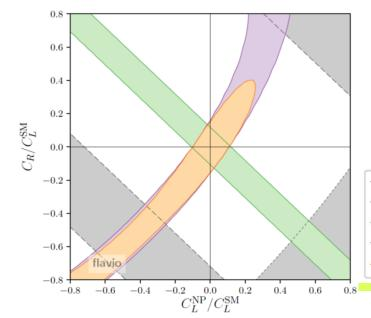
Look for deviations from the expected values → information on anomalous couplings

 C_R^{ν} and C_L^{ν}

 $B \to K \nu \nu$, $\mathcal{B} \sim 4.10^{-6}$ $B \to K^* \nu \nu$, $\mathcal{B} \sim 6.8.10^{-6}$

compared to the CM value $(C_L^v)^{SM}$, coming from, e.g., processes like





--- Belle + BaBar $B \to K\nu\nu$ 90% CL excluded

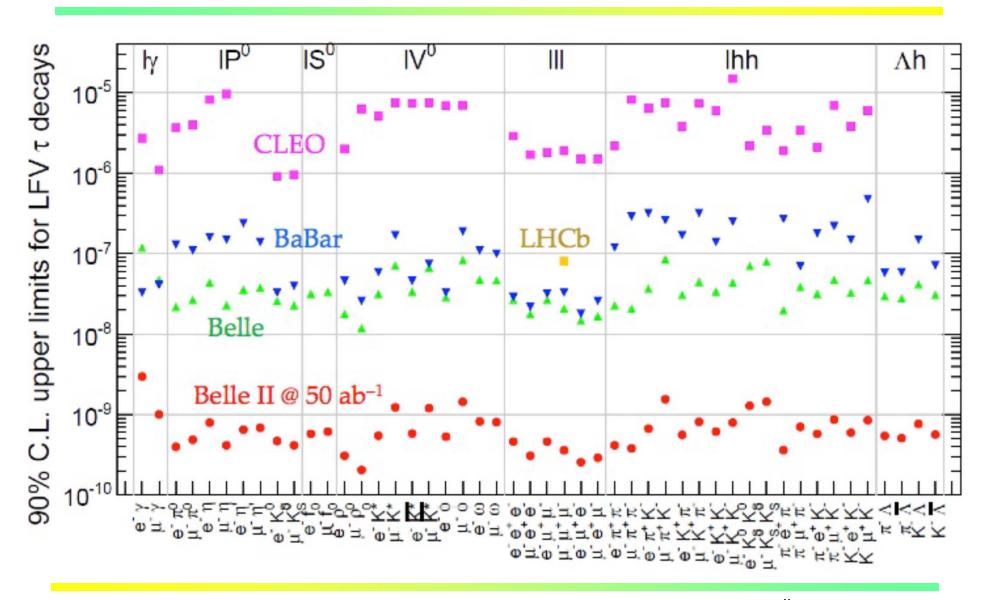
Belle + BaBar $B \to K^* \nu \nu$ 90% CL excluded

Belle II $B \to K\nu\nu$ 68% CL allowed

Belle II BR $(B \to K^* \nu \nu)$ 68% CL allowed

Belle II $B \to K^* \nu \nu$ 68% CL allowed (BR+polarisation)

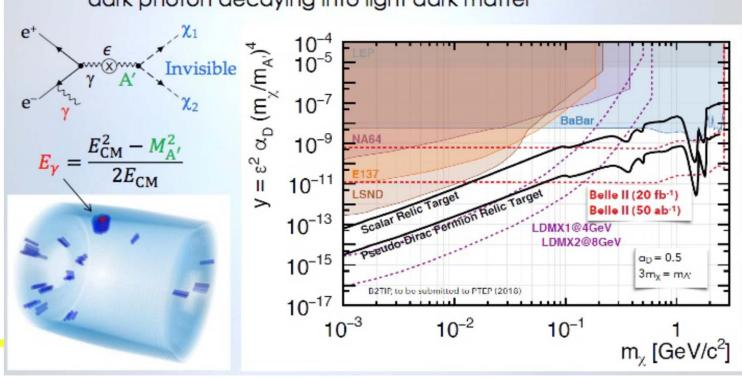
Lepton flavor violating T decays



Dark sector

Possible to provide results even with the very limited statistics of Phase 2 running.

- New triggers will be used in Belle II to search for dark matter and dark photons.
 - Single photon trigger with ~1 GeV threshold to search for dark photon decaying into light dark matter



Summary

- Physics of B mesons has contributed substantially to our present understanding of elementary particles and their interactions
- B factories have proven to be an excellent tool for flavour physics as well for searches for new hadronic states, with reliable long term operation, constant improvement of the performance, achieving and surpassing design performance
- Super B factory at KEK, SuperKEKB+Belle II with L x40, in the final preparation phase
- In the time when LHCb is exploring anomalies in B decays, a new player is getting ready
- Expect a new, exciting era of discoveries, and a friendly competition and complementarity of Belle II, LHCb and BESIII